Giancarlo Fortino¹ and Antonio Guerrieri²

DEIS - University of Calabria Via P. Bucci, cubo 41c, Rende (CS), 87036, Italy ¹g.fortino@unical.it,²aguerrieri@deis.unical.it

Abstract. In order to support personalized people comfort and building energy efficiency as well as safety, emergency, and context-aware information exchange scenarios, next-generation buildings will be smart. In this paper we propose an agent-oriented decentralized and embedded architecture based on wireless sensor and actuator networks (WSANs) for enabling efficient and effective management of buildings. The main objective of the proposed architecture is to fully support distributed and coordinated sensing and actuation operations. The building management architecture is implemented at the WSAN side through MAPS (Mobile Agent Platform for Sun SPOTs), an agent-based framework for programming WSN applications based on the Sun SPOT sensor platform, and at the base station side through an OSGi-based application. The proposed agent-oriented architecture is demonstrated in a simple yet effective operating scenario related to monitoring workstation usage in computer laboratories/offices. The high modularity of the proposed architecture allows for easy adaptation of higher-level application-specific agents that can therefore exploit the architecture to implement intelligent building management policies.

Keywords: Smart Buildings, Multi-Agent Systems, Wireless Sensor and Actuator Networks, Building Management Systems.

1. Introduction

Nowadays, due to advances in communication and computing technologies, the need to have high comfort levels together with an optimization of the energy consumption is becoming important for inhabitants of buildings. Moreover, buildings should also support their inhabitants with automatic emergency and safety procedures as well as context aware information services. To meet all these requirements, future buildings have to incorporate diversified forms of intelligence [7].

We believe that agent-based computing [20] can be exploited to implement the concept of intelligent buildings due to the agent features of autonomy, proactiveness, reactiveness, learnability, mobility and social ability. Specifically agents can continuously monitor building indoors and their living inhabitants to gather useful data from people and environment and can cooperatively achieve

even conflicting specific goals such as personalized people comfort and building energy efficiency.

A few research efforts based on agents have been to date proposed to design and implement intelligent building systems [25] [17] [8] [28] [27] [23]. However, none of them provide agents embedded in the sensor and actuator devices that would introduce intelligence decentralization and improve system efficiency. This is due to the exploitation of conventional sensing and actuation systems that do not offer distributed computing devices for sensing and actuation. To overcome this limitation, wireless sensor and actuator networks (WSAN) [26] can be adopted. WSANs represent a viable and more flexible solution to traditional building monitoring and actuating systems (BMAS), which require retrofitting the whole building and therefore are difficult to implement in existing structures. In contrast, WSAN-based solutions for monitoring buildings and controlling equipment, such as electrical devices, heating, ventilation and cooling (HVAC), can be installed in existing structures with minimal effort. This should enable monitoring of structure conditions, and space and energy (electricity, gas, water) usage while facilitating the design of techniques for intelligent device actuation.

The implementation of the proposed architecture is based on MAPS (Mobile Agent Platform for Java Sun SPOTs) [3] at sensor/actuator node side and on Jade [5] OSGi-based application at coordinator side.

The main contribution of this paper is the definition of *A-BMF* (Agent based Building Management Framework), a decentralized and embedded agent oriented architecture for the management of intelligent buildings that is based on WSANs and overcomes the limitations of the aforementioned solutions [25] [17] [8] [28] [27] [23]. In particular, the aim of our architecture is to optimize and fully decentralize the sensing and actuation operations through distributed cooperative agents both embedded in sensor/actuator devices and running on more capable coordinators (PC, plug computers, PDA, smartphones). This would enable more effectiveness in programming the sensing and actuation operations and more efficiency in the management of distributed sensor and actuator nodes. Moreover, the proposed architecture can be easily programmed to support a wide range of building management applications integrating comfort, energy efficiency, emergency, safety, and context-aware information exchange aspects.

The rest of this paper is organized as follows. Section 2 describes approaches related to our work. In Section 3 the proposed agent-based architecture for building management is defined. Section 4 presents the MAPS-based implementation of the low-level architecture, specifically the sensor/actuator agents. Section 5 shows the system GUI and a system deployment for monitoring the workstation usage in computer laboratories. Finally, conclusions are drawn and directions of future work elucidated.

2. Related Work

In [25] the authors present the MASBO (Multi-Agent System for Building cOntrol) architecture that aims to provide a set of software agents to support both on-line and off-line applications for intelligent work environments. MASBO is used to develop a multi-agent system (MAS) able to tradeoff energy saving and inhabitants' preferences where preferences can be learnt and predicted through an unsupervised online real-time learning algorithm (analyzing inhabitants' behavior). MASBO agents reside on a server and constantly monitor data from sensors and eventually actuate some commands. MASBO works as an enhancement to an existing building automation system by adding learning, reasoning and autonomous capabilities. The responsibility of controlling sensors and actuators, and keeping a requested environmental value constant is not addressed by MASBO.

In [17] the authors propose a working solution to the problem of thermal resource distribution in a building using a market-based MAS. Computational agents representing individual temperature controllers bid to buy or sell cool or warm air. The agents, running in a monolithic process on a workstation, are able to distribute the thermal resources so that all the building offices have an equitable temperature distribution. Temperature sensors and air flow actuators are all accessible directly through distributed hardware modules via a network connection.

In [8] the authors describe a MAS that monitors and controls an office building in order to provide added values like energy saving together with the delivery of energy. The developed system is distributed in the sense that some agents are located on PDAs and others run on the Bluetooth access points (workstations) that communicate with the PDAs. The system makes use of the existing power lines for communication between the agents and the sensing and actuation system controlling lights, heating, ventilation, etc.

In [28] a conceptual framework, namely Cyber-enabled Efficient Building Energy Management System (CEBEMS), is presented. Its intent is increasing energy efficiency, lowering dependence on the energy grid, and providing an economic incentive for the end user. It enables distributed control methodology using MAS for efficient management of both electrical and thermal energy systems for realizing maximum efficiency energy management. MAS aim to achieve system-wide objectives, which may not be solved using a single agent, but by coordination and communication among the agents.

In [27] authors do a demonstration of data gathering from a WSN. In the system proposed, users can query and view the local data in an ad-hoc manner, and possibly remotely configure and manipulate the data capture process. For the purposes of this demonstration, authors adopted Agent Factory Micro Edition (AFME) [22]. The Agents, implemented on AFME, are programmed to answer users' requests.

In [23] a simulation of a building environment where agents can manage the allocation of resources and facilitate the residents' lives is presented. In the designed system, sensors deployed in a building send their information to

agents. Agents, that reside on workstations, process information and send them to a fuzzy controller [16] that eventually transmits a proper signal to switches, valves or other actuators.

Differently from the described approaches, our agent-based architecture embeds agents both into the wireless sensor and actuator network used as infrastructure for building monitoring and control and on more capable coordinators. This important feature would provide decentralized intelligence and improve system efficiency.

Table 1 summarizes the characteristics of the works reported above.

3. Agent-based Architecture

The agent-based architecture (see Fig. 1) of A-BMF for decentralized and embedded building management is composed of a building manager agent (BMA), which is installed in the control workstation, coordinator agents (CAs), which run in the basestations, and sensor agents (SAs), which are executed in the sensor/actuator nodes. Specifically, the architecture relies on a multi-basestation approach to allow for large buildings composed of multiple floors and diversified environments. Thus, the architecture is purposely hybrid: hierarchical and peer-to-peer. Interaction between CAs is peer-to-peer whereas interactions between CAs and their related SAs (or SA cluster) and between BMA and CAs are usually master/slave. Moreover, SAs of the same cluster coordinate to dynamically form up a multi-hop ad-hoc network rooted at the master CA.

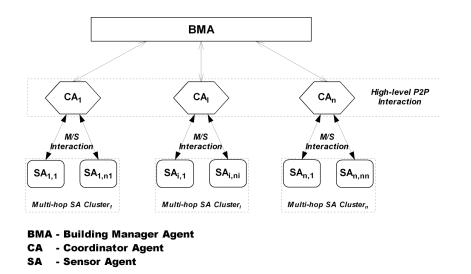


Fig. 1. Agent-based architecture for decentralized and embedded management of buildings based on wireless sensor and actuator networks.

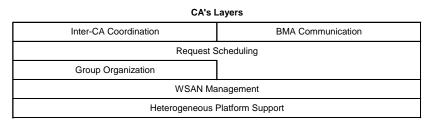
Table 1. Related Work comparison.

	Aim of the work	Agents location	WSAN support
MASBO [23]	Tradeoff energy saving and inhabitants' preferences	Server	NO, but agents can interface to WSN
Market-based MAS [15]	Distributing the thermal resources across a building	The agents run in a monolithic process on a workstation	NO
MAS to monitor and control office building [8]	Providing energy saving together with the delivery of energy	Some agents are located on PDAs and others run on the Bluetooth access points.	NO
CEBEMS [26]	Increasing energy efficiency, lowering dependence on the energy grid, and providing an economic incentive for the end user	N/A. CEBEMS is still a conceptual framework	N/A
System of data gathering on AFME [25]	Allowing users to query and view data from a WSN	Agents are embedded	YES
MAS with fuzzy approach [21]	Simulation of an environment where agents can manage the allocation of resources and facilitate the residents' lives	Workstation	N/A
A-BMF	Optimizing and fully decentralizing the sensing and actuation operations through distributed cooperative agents	Agents are both embedded in sensor/actuator devices and running on more capable coordinators	YES, our agent-based architecture embeds agents into the WSAN used as infrastructure for building monitoring and control

In Fig. 2 the main functionalities of BMA, CA and SA are shown according to a layered organization that is partially derived from the Building Management Framework (BMF) [15].

BMA's Layers			
Monitoring & Control GUI	Goal-directed Behaviors		
System Programming			
CA Communication			

(a)



(b)

SA's Layers

Dynamic Group Management	In-node Signal Processing		Multi Request Scheduling
Node Management			
WSAN Management		Sensing and Actuation Management	
Hardware Sensor Platform			

(c)

Fig. 2. The layered organization of (a) BMA, (b) CA and (c) SA.

The BMA is the top level agent that manages the distributed agent based architecture. The BMA includes the following layers:

- *CA Communication* allows the message based communication between BMA and the CAs.
- System Programming is the layer which allows to program the distributed agent network (SAs are reached through their CAs).
- Monitoring & Control GUI provides a GUI through which the building manager can issue requests to configure/program the agent-based building network and visualize its status and the monitored data.
- Goal-directed Behaviors permits implementing specific building monitoring and control strategies to realize specific applications (energy monitoring, comfort, etc).

The CA is the middle level agent which is able to manage a cluster of SAs which refers to a given area of the intelligent building. The CA includes the following layers:

- Heterogeneous Platform Support incorporates a set of adapters that allow interfacing the system with different type of sensor/actuator platforms. An adapter is linked to a specific hardware device able to communicate with a specific sensor platform in the network.
- WSAN Management allows to fully manage a WSAN cluster. This layer supports packet coding/decoding according to the A-BMF application-level protocol and packet transmission/reception to/from the WSAN cluster. Moreover, this layer supports device discovery within the cluster.
- Group Organization provides group-based programming of sensors and actuators, tracking of nodes and groups in the system, and management of node configurations and group compositions. Node organization in groups is specifically defined to capture the morphology of buildings. Nodes belong to groups depending on their physical (location) or logical (operation type) characteristics.
- Request Scheduling allows the support for higher-level application-specific requests. Through this layer, a CA can ask for the execution of specific tasks to single or multiple SAs or groups of SAs. Moreover, this layer keeps track of the requests submitted to the system, waits for data from the nodes and passes them to the requesting applications. A request is formalized through the following tuple: R = <Obj, Act, R, LT>, where Obj is a specific sensor or actuator belonging to a node, Act is the action to be executed on Obj, R is the frequency of each executed Act, LT is the length of time over which these actions are to be reiterated. Moreover, a request can target a single node or a group of nodes having Obj.
- Inter-CA Coordination offers efficient mechanisms for coordination between CAs. Specifically, CAs cooperate for submitting queries and retrieving data spanning multiple SA clusters.
- BMA Communication allows the message based communication between CA and the reference BMA.

The SA is the low level agent running on sensor/actuator nodes to perform given sensing/actuating operations. The SA is designed around the following layers:

- Hardware Sensor Platform allows to access the hardware sensor/actuator platform. In particular, the layer facilitates the configuration of the platform specific drivers and the use of the radio.
- WSAN Management manages the node communication with the reference CA according to the A-BMF application protocol and among the cluster nodes through the network protocol provided by the node sensor platform.
- Sensing and Actuation Management allows to acquire data from sensors and execute actions on actuators. In particular, this layer allows to address different types of sensors/actuators in a platform independent way.

- Node Management is the core of the SA and allows to coordinate all the layers for task execution. In particular, it handles events from the lower layers every time that a network packet arrives or data from sensor/actuator are available, and from the upper layers every time that data are processed or a stored request has to be executed.
- Dynamic Group Management provides group management functionalities to the SA. A node can belong to several groups at the same time and its membership can be dynamically updated on the basis of requests from CAs.
- In-node Signal Processing allows the SA to execute signal processing functions on data acquired from sensors [4]. It can compute simple aggregation functions (e.g. mean, min, max, variance, R.M.S.) and more complex user-defined functions on buffers of acquired data.
- Multi Request Scheduling allows the scheduling of sensing and actuation requests. In particular, it stores the requests from CAs and schedules them according to their execution rate.

4. MAPS-Based Implementation

The agent-based building management architecture of A-BMF is currently implemented through MAPS [3], our agent-based framework for developing WSN applications on the Sun SPOT sensor platform. MAPS has been selected as one of the most representative frameworks for agent oriented programming of sensor/actuator nodes [2] [11] [12]. Only two other java-based platforms currently exist: AFME [22] and MASPOT [19]. The former is based on a more complex programming model and provides basic operations less efficient than MAPS. The latter is mainly centered on agent mobility and does not provide a suitable API for programming complex agent behaviors. Thus MAPS has been adopted as the one fulfilling the needed requirements of effective agent programming and efficient operations. Moreover, currently the mobility feature of MAPS agents is not used in the current implementation of A-BMF. In this section we first provide a brief overview of MAPS (more details can be found in [3], [21]) and, then, present the MAPS-based implementation of the proposed building management architecture at sensor-node side, specifically behavior and event-based interactions of the SA.

4.1. MAPS: a brief overview

MAPS [3] [21] [1] is an innovative Java-based framework specifically developed on Sun SPOT technology for enabling agent-oriented programming of WSN applications. It has been defined according to the following requirements:

- *Component-based lightweight agent server architecture* to avoid heavy concurrency and agents cooperation models.
- Lightweight agent architecture to efficiently execute and migrate agents.

- Minimal core services involving agent migration, agent naming, agent communication, timing and sensor node resources access (sensors, actuators, flash memory, and radio).
- Plug-in-based architecture extensions through which any other service can be defined in terms of one or more dynamically installable components implemented as single or cooperating (mobile) agents.
- Use of Java language for defining the mobile agent behavior.

The architecture of MAPS (see Fig. 3) is based on several components interacting through events and offering a set of services to mobile agents, including message transmission, agent creation, agent cloning, agent migration, timer handling, and an easy access to the sensor node resources. In particular, the main components are the following:

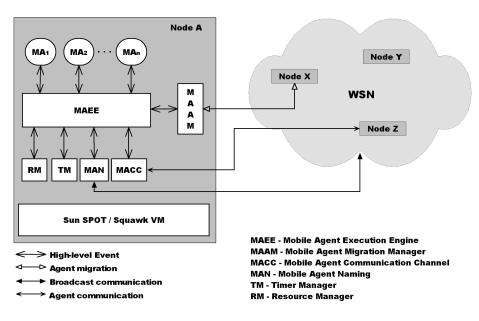


Fig. 3. The architecture of MAPS.

- Mobile Agent (MA). MAs are the basic high-level component defined by user for constituting the agent-based applications.
- Mobile Agent Execution Engine (MAEE). It manages the execution of MAs by means of an event-based scheduler enabling lightweight concurrency. MAEE also interacts with the other services-provider components to fulfill service requests (message transmission, sensor reading, timer setting, etc) issued by MAs.
- Mobile Agent Migration Manager (MAMM). This component supports agents migration through the Isolate (de)hibernation feature provided by the Sun

SPOT environment. The MAs hibernation and serialization involve data and execution state whereas the code must already reside at the destination node (this is a current limitation of the Sun SPOTs which do not support dynamic class loading and code migration).

- Mobile Agent Communication Channel (MACC). It enables inter-agent communications based on asynchronous messages (unicast or broadcast) supported by the Radiogram protocol.
- Mobile Agent Naming (MAN). MAN provides agent naming based on proxies for supporting MAMM and MACC in their operations. It also manages the (dynamic) list of the neighbor sensor nodes which is updated through a beaconing mechanism based on broadcast messages.
- Timer Manager (TM). It manages the timer service for supporting timing of MA operations.
- Resource Manager (RM). RM allows access to the resources of the Sun SPOT node: sensors (3-axial accelerometer, temperature, light), switches, leds, battery, and flash memory.

The dynamic behavior of a mobile agent (MA) is modeled through a multiplane state machine (MPSM). Each plane [6] may represent the behavior of the MA in a specific role so enabling role-based programming. In particular, a plane is composed of local variables, local functions, and an automaton whose transitions are labeled by Event-Condition-Action (ECA) rules E[C]/A, where E is the event name, [C] is a boolean expression evaluated on global and local variables, and A is the atomic action. Thus, agents interact through events, which are asynchronously delivered and managed by the MAEE component.

It is worth noting that the MPSM-based agent behavior programming allows exploiting the benefits deriving from three main paradigms for WSN programming: event-driven programming, state-based programming and mobile agentbased programming.

MAPS is also interoperable with the JADE framework [5]. Specifically, a JADE-MAPS gateway [9] has been developed for allowing JADE agents to interact with MAPS agents and vice versa. While both MAPS and JADE are Javabased, they use a different communication method. JADE sends messages according to the FIPA standards (using the ACL specifications), while MAPS creates its own messages based on events. Therefore, the JADE-MAPS Gateway facilitates message exchange between MAPS and JADE agents. This interplatform communication infrastructure allows rapid prototyping of WSN-based distributed applications/systems that use JADE at the basestation/coordinator/ host sides and MAPS at the sensor node side.

4.2. MAPS-based sensor agents

MAPS based SA is compliant with the SA architecture discussed in Section 3. According to MAPS agent programming, the SA is composed of a behavior and an interaction protocol based on events. In particular, the behavior defines the logic of the SA through a set of planes representing its functionalities. The

interaction protocol allows to interact with the CA to provide the requested services. In the following subsections we first describe the event based interaction protocol between CA and SA which provide a consistent snapshot of the services that an SA can offer to a CA and how such services can be exploited; then we detail the SA's behavior that shows the SA's architecture composed of management and sensing planes defined as finite state machines.

Event-based interaction protocol. The MAPS-based SA (hereafter simply named SA) interacts with its cluster CA through events as sketched in the seguence diagram of Fig. 4. Once the SA is created, it periodically emits the BM_SA_ADVERTISEMENT event until the CA sends a configuring event (group management or request scheduling). Through the BM_GROUP_MANAGEMENT event, the CA manages the membership of target SAs (see Section 3). After the SA processes the received event, it sends the BM_ACK event to the CA. The BM_SENSOR_SCHEDULE (or BM_ACTUATOR_SCHEDULE) event allows to request a specific sensing (or actuation) operation to target SAs. The SA transmits sensed (processed) data to the CA through the BM_DATA event. The CA can unschedule previously scheduled requests through the BM_UNSCHEDULE event. Finally CA sends the out the BM_SA_RESET event to reset target SAs.

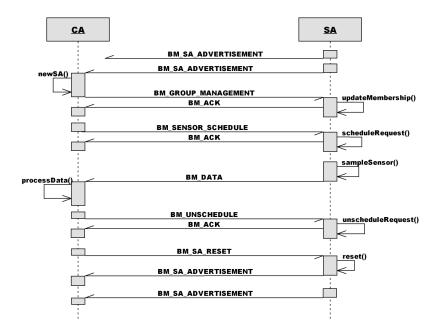


Fig. 4. Sequence Diagram of the interactions between CA and SA.

Tables 4 and 5 in Appendix A report the defined MAPS-based building management events and the predefined values of their parameters. In particular, an event is defined by its *standard parameters*: EventSender ID, EventTarget ID, Event Type, Event Occurrence. The defined events are of two possible super types: MSG (sent by CA to SA) and MSG_TO_BASESTATION (sent by SA to CA). Both types are further specialized in the defined BM events as reported in the pairs <MSG_TYPE, BM_event>of the 3rd column of Table 4 in Appendix A. Moreover, each event type has its own additional parameters, which are described in Table 5 in Appendix A. It is worth noting that the ADDRESSEE value can be set through the regular expression formalized in Eq. 1 where SA is a sensor agent of the building management architecture, G is an element from the set of defined groups, STO is a set theory operator (e.g. union, intersection, difference) and NOT is the negation. Thus, the addressee of an event can be either one or more SAs, or SAs belonging to groups or complex compositions of groups.

$$SA^{+}|([NOT]G[STO[NOT]G]^{*})$$
(1)

Sensor Agent behavior. The SA agent behavior consists of two types of planes: Manager plane and Request plane. While the Manager plane is created at the SA creation time and handles all node targeting events, a Request plane is created by the Manager plane every time that a new request schedule is received. This type of plane is removed when it completes its task or due to the reception of an unschedule event. Agent planes receive events from the MAPS dispatcher component that is programmed to deliver the events fetched from the agent queue to the plane in charge to process them according to some dispatcher rules (DR). Fig. 5 shows the SA behavior architecture. The dispatcher rules are reported in Table 2.

Event	Plane
BM_SENSOR_SCHEDULE	MANAGER
BM_ACTUATOR_SCHEDULE	MANAGER
BM_UNSCHEDULE	MANAGER
BM_GROUP_MANAGEMENT	MANAGER
BM_SA_RESET	MANAGER
Event.TMR_EXPIRED <id, id_manager_plane=""></id,>	MANAGER
Event.TMR_EXPIRED <id, request_plane_id=""></id,>	REQUEST
Event.SENSOR_CURRENT_READING <id, request_plane_id=""></id,>	REQUEST

Table 2. Dispatcher rules.

The Manager plane is reported in Fig. 6. In particular, after agent creation, the Manager plane starts a periodic timer to advertise the agent presence along

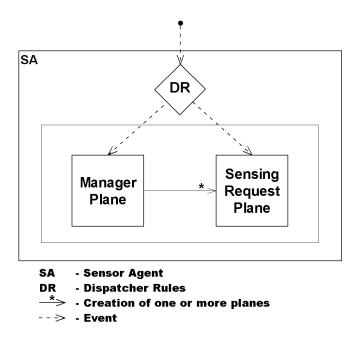


Fig. 5. The SA behavior architecture.

with its sensor/actuator available functions and waits for an incoming event from the CA. When it receives the first event, the timer is reset. Each received event is filtered against the current SA's group membership. If the filtered event is for the current SA, it is processed according to its type. A more detailed description of each action of the Manager plane is provided using both a self-explanatory pseudocode (see Fig. 7) and the MAPS code (intended for MAPS programmers; see Fig. 17 in the Appendix B).

In Fig. 8 the Sensing Request plane is portrayed. This plane is created every time that the agent receives a BM_SENSOR_SCHEDULE event. In particular, after the Sensing Request plane creation, the plane creates and submits the MAPS sensing event formalizing the sensing request. A sensing request can be either one-shot or periodic with a given lifetime. The request is scheduled until LIFETIME_ELAPSED==true after the expiration of the periodic timer driving the submission of the sensing event. A more detailed description of each action of the Sensing Request plane is provided using both a self-explanatory pseudocode (see Fig. 9) and the MAPS code (intended for MAPS programmers; see Fig. 18 in the Appendix B).

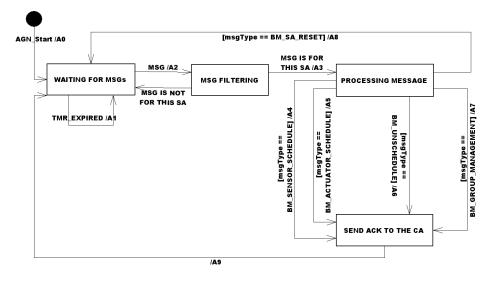
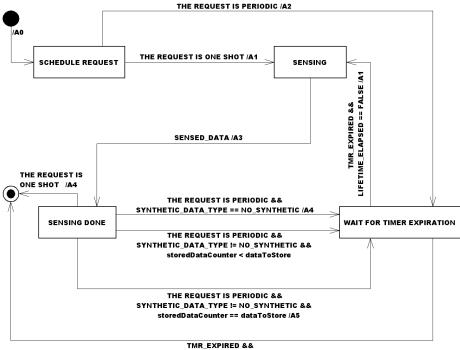


Fig. 6. The SA's Manager plane.

```
A0: firstProcessedEvent=FALSE;
Start a periodic Event.TMR_EXPIRED to send the BM_SA_ADVERTISEMENT.
A1: Send BM_SA_ADVERTISEMENT to CA
A2: if the MSG is for this SA
firstProcessedEvent=TRUE && resetTimer (ID_TIMER)
A3: msgType = msgEvent.getParam(ParamsLabel.MSG_TYPE)
A4: Create a new Sensor Plane:
PlaneID = ID_REQUEST, the Request as parameter and start it.
A5: Create a new Actuator Plane:
PlaneID = ID_REQUEST, the Request as parameter and start it.
A6: Unschedule the Request deallocating the Plane with ID = ID_REQUEST
A7: Update current SA Group Membership
A8: Reset the SA and deallocate all the Request Planes;
firstProcessedEvent=FALSE
A9: Send BM_ACK to CA
```

Fig. 7. The SA's Manager plane pseudocode.



LIFETIME_ELAPSED == TRUE

Fig. 8. The SA's Sensing Request plane.

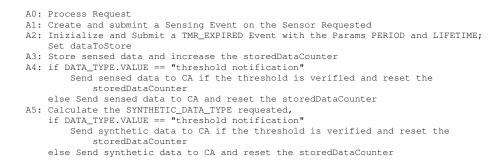


Fig. 9. The SA's Sensing Request plane pseudocode.

5. A system deployment: monitoring workstation usage in computer laboratories

To show the functionality and effectiveness of the proposed architecture for the management of building indoors, we present an example of system deployment for the monitoring of workstation usage in a computer laboratory or in offices. The wireless sensor network consists of heterogeneous sensor nodes based on Sun SPOTs that are used to collect information about the ambient light (through the standard Sun SPOT light sensor), the user presence (through a Wieye IR sensorboard [10]) and the electricity consumed by the workstation (through a customization of the ACme electricity sensorboard [18]). Every Sun SPOT holds a SA able to manage a set of requests while the basestation holds a CA that allows to manage the SAs. The SAs and CA in the system are shown in Fig. 10. In particular, while the interaction between SAs and CA is logically a direct interaction, SAs are organized in a multi-hop clusters which implies that a message sent by an SA may traverse such multi-hop networks before arriving at the CA.

It's worth noting that in the implementation of the case study, as one only SA cluster was defined, the BMA and CA agents were collapsed in one only agent with the goal of energy monitoring.

In Fig. 11, the main window of the Building Management GUI is shown. It is organized in five main sections supporting all the functionalities provided by the system:

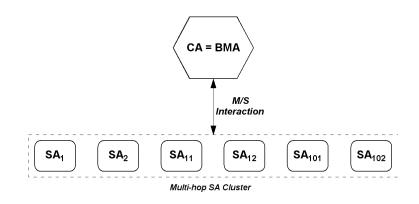


Fig. 10. The application Agents.

 Nodes and Groups Management sections allows to visualize the nodes of the WSAN and configure groups, respectively. By right clicking on the sensors/groups the user can configure sensor/actuator requests to schedule on the nodes;

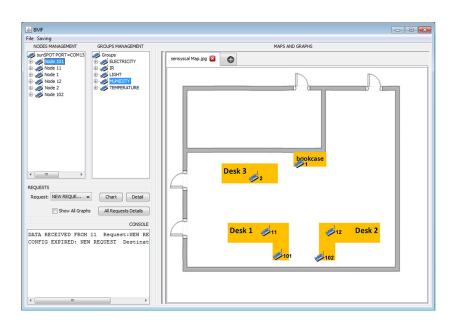


Fig. 11. The Building Management GUI.

- Request section allows to list details of scheduled requests, display data charts related to the scheduled requests, unschedule and re-schedule requests;
- Maps and Graphs section allows visualizing WSAN deployment maps and displaying charts of the data coming from the sensors (examples of charts are shown in Fig. 13, 14 and 15;
- Console section displays the real-time log of the activity of the system;
- *File and Saving* menu section enables to save data from the system in structured files and load stored files to display them in the GUI.

In Fig. 12, the graphical window for sensor/actuator request scheduling is shown. The window allows setting the parameter of a new request: name, destination (specific nodes or group composition), execution period, lifetime, one shot request or unlimited lifetime flags, action type and related device, possible actuator parameters, requested sensed data possibly filtered by thresholds and/or synthetic data is requested and its type (average/max/min) and eventual threshold parameters can be set.

In the experimental system deployment the following requests were set:

- the average of the ambient temperature value (in C) is collected every 60 seconds from node 1;
- the average of the ambient light value (in lux) is collected every 60 seconds from node 2;
- the mean electricity data (in watt) are gathered every minute from nodes 101 and 102;

🛓 New Request				
Request/Aggr	Request/Aggregation Form			
Type: REQUEST 	Type: REQUEST AGGREGATION			
Name: NEW REQUE	Name: NEW REQUEST ID: 1			
Schedule Destination:	Node 1 DESTINATION			
Period: SEC 🗸	60 Min 10 20 30 40 50 Max	бнот		
Duration: HOUR 👻	8 Min 10 20 30 40 50 Max	AITED		
Request Parameter				
Action:	SENSING - TEMPERATURE -			
Actuator Param:	NO_PARAM 👻 0			
Data to request:	SENSED DATA Synthethic data type: AVERAGE	•		
Thresholds to check:	1 - Sensor to send if Thresholds exceeded: SAME SENSOR -			
Threshold 1 type:	TRANSITION - value: 100			
	SCHEDULE REC	QUEST		

Fig. 12. The graphical window for sensor/actuator request scheduling.

the max IR sensor value is sensed every minute on nodes 11 and 12.

The aim of the experiment was the monitoring of two workstations in a computer laboratory of the Technest incubator at University of Calabria to understand their users' behavior. Several snapshots of a significant monitoring activity of the duration of 90 min are shown in Fig. 13, 14 and 15.

In particular, Fig. 13 shows the real-time data of the ambient temperature and the ambient light. It is clear that while the temperature in the laboratory is almost constant, the light was switched off when the room was empty.

Fig. 14 shows the activity of the worker at the Desk 1. While in the first 15 minutes he was doing some word processing, before living the workstation, he started an hard processing task to his PC that ended at the minute 80.

Fig. 15 illustrates the activity of the worker at the Desk 2. He was doing some word processing till the minute 20 and after the minute 65. In the meanwhile he was not to his desk, but his PC was left on (and with no processing task executing). Desk 2 monitoring shows how a waste of energy could be detected using the A-BMF. In particular, the waste detection can be done only after a setup phase useful to understand the signature of a particular PC activity. An example of signature extrapolated for the PC at desk 2, on the basis of 50 runs, is shown in Fig. 16 where four different working activities are displayed. In particular, subsequent the activities are: (i) active doing word processing (ii) active doing word processing and downloading stuff, (iii) inactive with the screen switched off and downloading stuff, and (iv) inactive with the screen switched

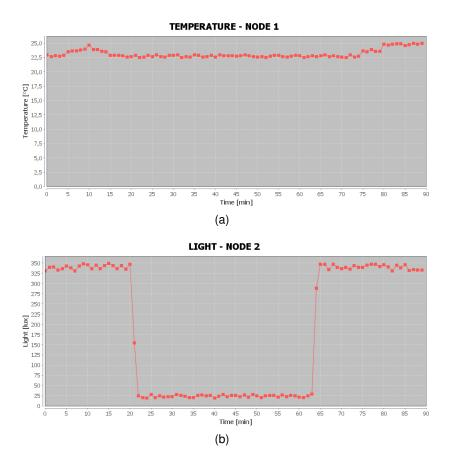


Fig. 13. Real-time data of the (a)ambient temperature and (b) ambient light.

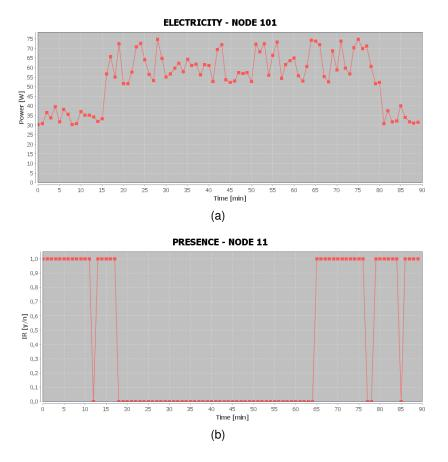


Fig. 14. Real-time data of the Desk 1. (a) workstation consumed power and (b) user presence.

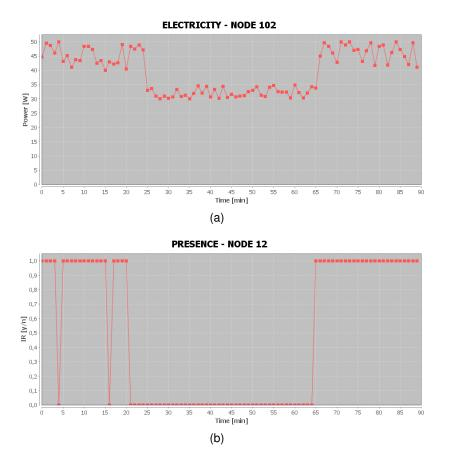


Fig. 15. Real-time data of the Desk 2. (a) workstation consumed power and (b) user presence.

off. Table 3 shows the mean and the standard deviation of the power consumed for the activities above.

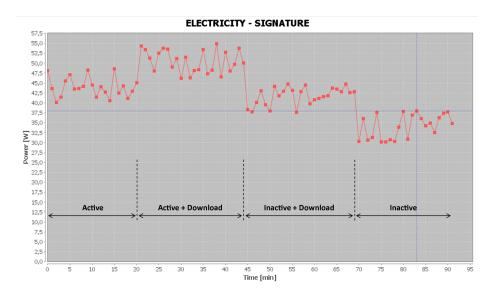


Fig. 16. The signature of the PC at desk 2.

 Table 3. Signature characteristics (Mean and Standard Deviation) per activity.

	Mean [W]	Standard Deviation [W]
Active	43,96	2,48
Active + Download	50,51	2,84
Inactive + Download	41,74	2,24
Inactive	34,02	3,01

6. Conclusions and Future Work

In this paper we have proposed A-BMF, an agent-based architecture for flexible, efficient and embedded sensing and actuation in buildings. Specifically, the distributed software architecture is embedded into both WSANs and more capable computing devices (e.g. PCs, smartphones, plug computers). The proposed architecture can be seen as basic middleware for developing intelligent building management systems to achieve the Smart Building concept. Currently the

proposed architecture is exploited to monitor the space occupation and energy expenditure in computer laboratories for students to analyze energy consumption patterns with respect to users' behavior so as to semi-automatically implement behavior policies. In the current implementation, BMA and CA are merged into a component-based application implemented through OSGi [24]. Moreover, only one cluster can be deployed. On-going work is aimed at completing the JADE-based implementation of the multi-cluster architecture founded on the BMA and on multiple coordinated CAs. Future work will be devoted to: (i) the design of a higher-level agent-based architecture for Smart Buildings atop the proposed architecture to trade off inhabitants' personal comfort and building energy expenditure; (ii) the support of user mobility in buildings based on the interoperation between body sensor network worn by users and the intelligent agent based building infrastructure; (iii) the formalization of the A-BMF system through communicating real time state machine-based formalisms [14] for verification of A-BMF-based application scenarios; (iv) the exploitation of streaming techniques [13] to enhance sensor data collecting at application and network level.

Acknowledgments. This work has been partially supported by CONET, the Cooperating Objects Network of Excellence, funded by the European Commission under FP7 with contract number FP7-2007-2-224053, and by TETRis - TETRA Innovative Open Source Services, funded by the Italian Government (PON 01-00451).

References

- Aiello, F., Bellifemine, F.L., Fortino, G., Galzarano, S., Gravina, R.: An agent-based signal processing in-node environment for real-time human activity monitoring based on wireless body sensor networks. Journal of Engineering Applications of Artificial Intelligence 24, 1147–1161 (October 2011), http://dx.doi.org/10.1016/j.engappai.2011.06.007
- Aiello, F., Fortino, G., Galzarano, S., Gravina, R., Guerrieri, A.: An analysis of Javabased mobile agent platforms for Wireless Sensor Networks. Multi-Agent and GRID Systems 7(6), 243–267 (2011)
- Aiello, F., Fortino, G., Gravina, R., Guerrieri, A.: A Java-Based Agent Platform for Programming Wireless Sensor Networks. The Computer Journal 54(3), 439–454 (2010)
- Bellifemine, F., Fortino, G., Giannantonio, R., Gravina, R., Guerrieri, A., Sgroi, M.: SPINE: a domain-specific framework for rapid prototyping of WBSN applications. Software Practice & Experience 41, 237–265 (03 2011), http://dx.doi.org/10.1002/spe.998
- Bellifemine, F., Rimassa, G.: Developing multi-agent systems with a FIPAcompliant agent framework. Softw. Pract. Exper. 31, 103–128 (February 2001), http://dx.doi.org/10.1002/1097-024X(200102)31:2i103::AID-SPE358;3.0.CO;2-O
- Bölöni, L., Jun, K., Palacz, K., Sion, R., Marinescu, D.C.: The Bond Agent System and Applications. In: Proceedings of the Second International Symposium on Agent Systems and Applications and Fourth International Symposium on Mobile Agents. pp. 99–112. ASA/MA 2000, Springer-Verlag, London, UK, UK (2000), http://dl.acm.org/citation.cfm?id=647629.732585

- Davidsson, P., Boman, M.: A Multi-Agent System for Controlling Intelligent Buildings. In: Proceedings of the Fourth International Conference on MultiAgent Systems (ICMAS-2000). pp. 377–. IEEE Computer Society, Boston, MA, USA (2000), http://dl.acm.org/citation.cfm?id=518904.878902
- Davidsson, P., Boman, M.: Distributed monitoring and control of office buildings by embedded agents. Information Sciences-Informatics and Computer Science: An International Journal - Special issue: Intelligent embedded agents 171, 293–307 (05 2005), http://dl.acm.org/citation.cfm?id=1077829.1077831
- Domanski, J., Dziadkiewicz, R., Ganzha, M., Gab, A., M.M., M.: Implementing GliderAgent - an agent-based decision support system for glider pilots. In: NATO ASI Book, vol. to appear. IOS press (2012)
- 10. EasySen LLC: WiEye Sensor board for wireless surveillance and security (2011), [Online]. Available: http://www.easysen.com/WiEye.htm (current December 2011)
- Essaaidi, M., Fortino, G.: Wireless Sensor Networks and Software Agents. In Software Agents, Agent Systems and their Applications (M. Essaidi, M. Paprizicky and M. Ganzha, Eds.), Information and Communication Security Vol. 32., Chapter 3. IOS press., vol. 32 (2012)
- Fortino, G., Galzarano, S.: On the development of mobile agent systems for wireless sensor networks: issues and solutions. In Multiagent Systems and Applications: Practice and Experience. Maria Ganzha and Lakhmi Jain Eds. Studies in Computational Intelligence, Springer-Verlag (2012)
- Fortino, G., Nigro, L.: Development of virtual data acquisition systems based on multimedia internetworking. Computer Standards & Interfaces 21, 429–440 (1999)
- Fortino, G., Nigro, L.: A toolset in Java2 for modelling, prototyping and implementing communicating real-time state machines. Microprocessors and Microsystems 23, 573–586 (2000)
- Guerrieri, A., Fortino, G., Ruzzelli, A., O'Hare, G.: A WSN-based Building Management Framework to Support Energy-Saving Applications in Buildings. In Advancements in Distributed Computing and Internet Technologies: Trends and Issues, Chapter 12. Hershey, PA, USA: IGI Global (2011)
- Hagras, H., Callaghan, V., Colley, M., Clarke, G.: A hierarchical fuzzygenetic multi-agent architecture for intelligent buildings online learning, adaptation and control. Inf. Sci. Inf. Comput. Sci. 150, 33–57 (3 2003), http://dl.acm.org/citation.cfm?id=763284.763288
- Huberman, B.A., Clearwater, S.H.: A Multi-Agent System for Controlling Building Environments. In: Lesser, V.R., Gasser, L. (eds.) Proceedings of the International Conference on Multiagent Systems (ICMAS-95). pp. 171–176. The MIT Press (1995)
- Jiang, X., Dawson-Haggerty, S., Dutta, P., Culler, D.: Design and implementation of a high-fidelity AC metering network. In: Proceedings of the 2009 International Conference on Information Processing in Sensor Networks. pp. 253–264. IPSN '09, IEEE Computer Society, Washington, DC, USA (2009), http://dl.acm.org/citation.cfm?id=1602165.1602189
- Lopes, R., Assis, F., Montez, C.: MASPOT: A Mobile Agent System for Sun SPOT. In: Proceedings of the 2011 Tenth International Symposium on Autonomous Decentralized Systems. pp. 25–31. ISADS '11, IEEE Computer Society, Washington, DC, USA (2011), http://dx.doi.org/10.1109/ISADS.2011.10
- Luck, M., McBurney, P., Preist, C.: A Manifesto for Agent Technology: Towards Next Generation Computing. Autonomous Agents and Multi-Agent Systems 9, 203–252 (11 2004)
- 21. Mobile Agent Platform for Sun SPOT: MAPS (2011), [Online]. Available: http://maps.deis.unical.it (current December 2011)

- Muldoon, C., O'Hare, G.M.P., Collier, R., O'Grady, M.J.: Agent Factory Micro Edition: A Framework for Ambient Applications. In: Proceedings of Intelligent Agents in Computing Systems Workshop (held in Conjunction with International Conference on Computational Science (ICCS)) Reading, UK. Lecture Notes in Computer Science (LNCS). pp. 727–734. Springer-Verlag Publishers (2006)
- Naji, H., Meybodi, M., Falatouri, T.: Intelligent building management systems using multi agents: Fuzzy approach. International Journal of Computer Applications 14(6), 9–14 (02 2011), published by Foundation of Computer Science
- 24. OSGi Alliance: Open System Gateway Initiative (OSGi), documents and software (2011), [Online]. Available: http://www.osgi.org (current December 2011)
- Qiao, B., Liu, K., Guy, C.: A Multi-Agent System for Building Control. In: Proceedings of the IEEE/WIC/ACM international conference on Intelligent Agent Technology. pp. 653–659. IAT '06, IEEE Computer Society, Hong Kong (2006), http://dx.doi.org/10.1109/IAT.2006.17
- 26. Stankovic, J.: When sensor and actuator cover the world. ETRI Journal 30(5), 627–633 (2008)
- Tynan, R., Muldoon, C., O'Grady, M.J., O'Hare, G.M.P.: A mobile agent approach to opportunistic harvesting in wireless sensor networks. In: Proceedings of the 7th international joint conference on Autonomous agents and multiagent systems: demo papers. pp. 1691–1692. AAMAS '08, International Foundation for Autonomous Agents and Multiagent Systems, Richland, SC (2008), http://dl.acm.org/citation.cfm?id=1402744.1402768
- Zhao, P., Simoes, M., Suryanarayanan, S.: A conceptual scheme for cyber-physical systems based energy management in building structures. In: Proceedings of the 9th IEEE/IAS International Conference on Industry Applications (INDUSCON). pp. 1–6. Sao Paulo, Brazil (11 2010)

Appendix

A. Building Management Events

Table 4. Defined building management events.

Event Name	Standard Parameters	Additional Parameters <key, value=""></key,>
BM SA	ID SA;	<msg advertisement="" bm="" sa="" type,=""></msg>
ADVERTISEMENT	ID CA;	<sensor type,="" value="">*</sensor>
	Event.MSG_TO_BASESTATION;	<actuator type,="" value="">*</actuator>
	Event.NOW	if exists(<sensor type,="" value="">*)</sensor>
		<function, value="">*</function,>
BM SENSOR	ID CA;	<msg bm="" schedule="" sensor="" type,=""></msg>
SCHEDULE	ID SA;	<addressee type,="" value=""></addressee>
	Event.MSG;	<addressee, value=""></addressee,>
	Event.NOW	<request id,="" value=""></request>
		<period_timescale, value=""></period_timescale,>
		<period_value, value=""></period_value,>
		<lifetime_timescale, value=""></lifetime_timescale,>
		<lifetime value="" value,=""></lifetime>
		<sensor type,="" value=""></sensor>
		<data type,="" value=""></data>
		<synthetic data="" type,="" value=""></synthetic>
		if DATA TYPE.VALUE == THRESHOLD NOTIFICATION
		<threshold type,="" value=""></threshold>
		<threshold_value, value=""></threshold_value,>
BM_ACTUATOR_	ID CA;	<msg actuator="" bm="" schedule="" type,=""></msg>
SCHEDULE	ID SA;	<addressee_type, value=""></addressee_type,>
SCHEDOLL	Event.MSG;	<addressee, value=""></addressee,>
	Event.NOW	<request id,="" value=""></request>
	Event.ivow	<period_timescale, value=""></period_timescale,>
		<period value="" value,=""></period>
		<lifetime timescale,="" value=""></lifetime>
		<lifetime_timescall, value=""></lifetime_timescall,>
		< ACTUATOR TYPE, VALUE>
		<actuator param,="" value="">*</actuator>
BM	ID CA;	<pre><msg_type, bm_unschedule=""></msg_type,></pre>
UNSCHEDULE	= .	
UNSCHEDULE	ID_SA;	<addressee_type, value=""></addressee_type,>
	Event.MSG;	<addressee, value=""></addressee,>
DNA	Event.NOW	<request_id, value=""></request_id,>
BM_	ID_CA;	<msg_type, bm_group_management=""></msg_type,>
GROUP_	ID_SA;	<addressee_type, value=""></addressee_type,>
MANAGEMENT	Event.MSG;	<addressee, value=""></addressee,>
	Event.NOW	<membership_type, value=""></membership_type,>
		<membership_count, value=""></membership_count,>
		If MEMBERSHIP_TYPE.VALUE != RESET
		<membership_groups, value=""></membership_groups,>
BM_	ID_CA;	<msg_type, bm_sa_reset=""></msg_type,>
SA_RESET	ID_SA;	<addressee_type, value=""></addressee_type,>
	Event.MSG;	<addressee, value=""></addressee,>
	Event.NOW	
BM_DATA	ID_SA;	<msg_type, bm_data=""></msg_type,>
	ID_CA;	<timestamp, value=""></timestamp,>
	Event.MSG_TO_BASESTATION;	<request_id, value=""></request_id,>
	Event.NOW	<result, value=""></result,>
BM_ACK	ID_SA;	<msg_type, bm_ack=""></msg_type,>
	ID_CA;	<msg_type_to_ack, value=""></msg_type_to_ack,>
	Event.MSG_TO_BASESTATION;	<ack_param, value=""></ack_param,>
	Event.NOW	

Additional Parameter	Description	PREDEFINED VALUEs
ADDRESSEE_TYPE	The type of event target	SA, List of SAs, GROUP, GROUP_COMPOSITION
ADDRESSEE	The event target	SA+ ([NOT] G [STO [NOT] G]*)
REQUEST_ID	The unique identifier of a request	no predefined int value
PERIOD_VALUE	The period of the request execution	no predefined int value
PERIOD_TIMESCALE	The timescale of the period	MSEC, SEC, MIN, HOUR, DAY
LIFETIME_TIMESCALE	The lifetime of the request	MSEC, SEC, MIN, HOUR, DAY
LIFETIME_VALUE	The timescale of the request	no predefined int value
SENSOR_TYPE	The specific sensor type	ACC_X, ACC_Y, ACC_Z, HUMIDITY, IR, LIGHT, MAGNETIC_X, MAGNETIC_Y, SOUND, TEMPERATURE, ELECTRICITY, INTERNAL_VOLTAGE
ACTUATOR_TYPE	The specific actuator type	LED
ACTUATOR_PARAM	An actuator parameter	IF ACTUATOR_TYPE == LED LED_0_TOGGLE, LED_1_TOGGLE, LED_2_TOGGLE
DATA_TYPE	The data type of sensor readings	SENSED_DATA, THRESHOLD_NOTIFICATION
SYNTHETIC_DATA_ TYPE	The synthetic data type of sensor readings. Data aggregation can be set.	NO_SYNTHETIC (RAW DATA), AVERAGE, MIN, MAX
THRESHOLD_TYPE	The threshold type applied on sensor reading	LOWER, BIGGER, TRANSITION
MEMBERSHIP_TYPE	The type of membership operation	UPDATE, ADD, DELETE, RESET
MEMBERSHIP_COUNT	The counter of the membership configuration sent	no predefined int value
FUNCTION	The type of in-node function computed on the sampled data	ELABORATION_AND_THRESHOLD_STANDARD, ELABORATION_STANDARD, THRESHOLD_STANDARD, AVERAGE, MIN, MAX, THRESHOLD_TYPE_LOWER, THRESHOLD_TYPE_BIGGER, THRESHOLD_TYPE_TRANSITION
TIMESTAMP	Timestamp of the transmitted data	no predefined int value
RESULT	Transmitted data	no predefined int value
MSG_TYPE_TO_ACK	The message type to ack	BM_SENSOR_SCHEDULE, BM_ACTUATOR_SCHEDULE, BM_UNSCHEDULE, BM_GROUP_MANAGEMENT
ACK_PARAM	Type of ack	if MSG_TYPE_TO_ACK == BM_SENSOR_SCHEDULE BM_ACTUATOR_SCHEDULE BM_UNSCHEDULE REQUEST_ID.VALUE if MSG_TYPE_TO_ACK == BM_GROUP_MANAGEMENT MEMBERSHIP_COUNT.VALUE

Table 5. Additional parameters of the building management events.

B. SA's MAPS actions

```
A0: addDispatcherRule(msgTypeList());
    firstProcessedEvent=FALSE;
    Event timer = new Event(agent.getId(), agent.getId(), Event.TMR_EXPIRED,
       Event.NOW );
    timerID = agent.setTimer(true, advertisementTime(), timer);
    addDispatcherRule(timer):
A1: Event msg = new Event(agent.getId(), agent.getCAId(), Event.MSG_TO_BASESTATION,
       Event.NOW);
    msg.setParam(ParamsLabel.MSG_TYPE, BM_SA_ADVERTISEMENT);
    setAdvertisementParams(msg);
    agent.send(agent.getId(), agent.getCAId(), msg, true);
A2: if (isMsgForCurrSA(msgEvent.getParam(ParamsLabel.ADDRESSEE),
       msgEvent.getParam(ParamsLabel.ADDRESSEE_TYPE)) {
    firstProcessedEvent=TRUE;
    removeDispatcherRule(timer);
    agent.resetTimer(agent.getId(), timerID);
A3: msgType = msgEvent.getParam(ParamsLabel.MSG_TYPE);
A4: plane = createSensorPlane(msgEvent.getParam(ParamsLabel.REQUEST_ID),
        msgEvent);
A5: plane = createActuatorPlane(msgEvent.getParam(ParamsLabel.REQUEST_ID),
       msgEvent);
A6: agent.removePlane(msgEvent.getParam(ParamsLabel.REQUEST_ID));
A7: updateMembership(msgEvent);
A8: Iterator i = agent.getPlaneList();
    while(i.hasNext()) {
        plane = (Plane)i.next();
        if(plane.getID() != this.getID())
            agent.removePlane(plane.getID());
    firstProcessedEvent=FALSE;
    timer = new Event(agent.getId(), agent.getId(), Event.TMR_EXPIRED, Event.NOW );
    timerID = agent.setTimer(true, advertisementTime(), timer);
    addDispatcherRule(timer);
A9: Event msg = new Event(agent.getId(), agent.getCAId(), Event.MSG_TO_BASESTATION,
      Event.NOW);
    msg.setParam(ParamsLabel.MSG_TYPE, BM_ACK);
    setAckParams(msg);
    agent.send(agent.getId(), agent.getCAId(), msg, true);
```

Fig. 17. The MAPS actions of the SA's Manager plane.

```
A0: storedDataCounter = 0;
   isOneShotRequest = isOneShot(request);
A1: Event sensing = new Event(agent.getId(), agent.getId(),
       request.getParam(ParamsLabel.SENSOR TYPE), Event.NOW);
   agent.sense(sensing);
   addDispatcherRule(sensing);
A2: Event timer = new Event(agent.getId(), agent.getId(), Event.TMR_EXPIRED,
       Event.NOW );
    period = getPeriodTimer(request):
    lifetime = getLifetimeTimer(request);
    timer.setParam(ParamsLabel.LIFETIME_ELAPSED, "false");
    timerID = agent.setTimer(true, period, lifetime, timer);
    addDispatcherRule(timer);
   dataToStore = getDataToStore(request);
A3: storeData(event.getParam(SENSED_DATA));
    storedDataCounter++;
A4: if (request.getParam (ParamsLabel.DATA TYPE) != "THRESHOLD NOTIFICATION" ||
        isThresholdChecked(request, getStoredData())) {
        Event msg = new Event(agent.getId(), agent.getCAId(),
           Event.MSG_TO_BASESTATION, Event.NOW);
        msg.setParam(ParamsLabel.MSG_TYPE, BM_DATA);
        setDataParams(msg, getStoredData());
        agent.send(agent.getId(), agent.getCAId(), msg, true);
    1
    storedDataCounter = 0;
A5: syntheticData = calculateSyntheticData(getStoredData(),
        request.getParam(ParamsLabel.SYNTHETIC_DATA_TYPE));
    if(request.getParam(ParamsLabel.DATA_TYPE) != "THRESHOLD_NOTIFICATION" ||
        isThresholdChecked (request.getParams(), syntheticData)) {
        Event msg = new Event(agent.getId(), agent.getCAId(),
           Event.MSG_TO_BASESTATION, Event.NOW);
        msg.setParam(ParamsLabel.MSG_TYPE, BM_DATA);
        setDataParams(msg, syntheticData);
        agent.send(agent.getId(), agent.getCAId(), msg, true);
    storedDataCounter = 0;
```

Fig. 18. The MAPS actions of the SA's Sensing Request plane.

Giancarlo Fortino is an Associate Professor of computer engineering at the Department of Electronics, Informatics, and Systems of the University of Calabria, Italy. His research interests include distributed computing, wireless sensor networks, agent-based computing, and real-time systems. He is author of more than 170 papers in international journal, books and conference proceedings. He received a Laurea degree and a PhD in Computer Engineering from the University of Calabria in 1995 and 2000, respectively.

Antonio Guerrieri is a research fellow in Computer Engineering at the University of Calabria. His research interests include high-level programming methods for wireless sensor networks with specific focus on methodologies and frameworks for building sensor networks. He is author of several papers in international journal, books and conference proceedings. He received his Bachelor, Master and PhD in Computer Engineering from the University of Calabria in 2003, 2008, and 2012 respectively.

Received: January 1, 2012; Accepted: May 4, 2012